Accentra Primo Umbrella October 2020 Release Notes v1.0.8120



Accentra Technologies Limited

Warnford Court
29 Throgmorton Street
London, EC2N 2AT

Confidential

The contents of this document are strictly confidential. No part of the contents of this document may be reproduced or transmitted in any form or by any means without the written permission of Accentra Technologies Limited.

Disclaimer

While all reasonable efforts have been taken to assure the accuracy and correctness of this manual and software, Accentra does not assume any liability whatsoever directly or indirectly for any errors or omissions and for its suitability for any specific purpose. The content of this document and software may change without notice and without any commitment on the part of Accentra.

Contents

I	ENHAN	ICEMENTS	3
	1.1	Umbrella Margin Method: Multi-Company Interface	3
	1.2	API Integrations screen	3
	1.3	Agency Contact	
	1.4	HMRC Tab - Company Level	4
2	SUPPOR	RT	6

I ENHANCEMENTS

1.1 Umbrella Margin Method: Multi-Company Interface

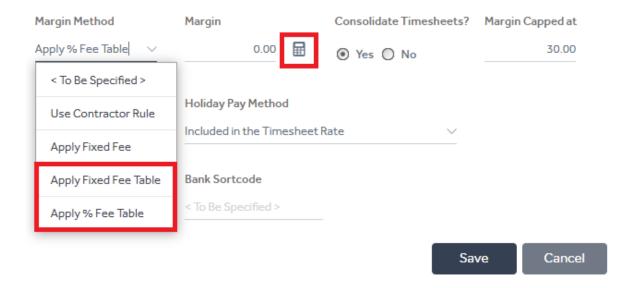
We've fixed the Agency margin deduction issue which would cause the following margin methods not to be deducted in the Multi Company Interface.

- I. Apply Fixed Fee Table
- 2. Apply % Fee Table

You can manage the Agency margin method in the Agency Profile.


Agency Profile -> Financials -> Margin Method.

Set up the desired deduction table by using the 'Calculator' icon.



1.2 API Integrations screen

We've redesigned the API Integration screen to provide a cleaner, more engaging user experience. All the Integrations are still available to you with a new look.

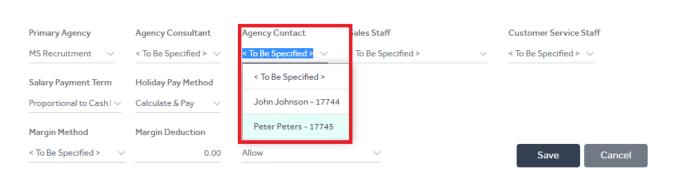


1.3 Agency Contact

We've added a new field in the Umbrella tab within the contractor record. You will be able to select an 'Agency Contact' from the dropdown menu based on the Primary Agency set up for each Contractor.

Contractors Screen -> Contractor Record -> Umbrella Tab -> Main Settings -> Agency Contact

Main Settings



Agency Contact Setup: You can add and edit Agency Contacts via the Agency Profile page. Agencies -> Agency Profile -> Contacts



1.4 HMRC Tab – Company Level

You'll now be able to access the HMRC tab from the Company level 'Task Manager' section and complete all your RTI (Real Time information) duties for the Company and its Contractors exclusively.

Task Manager -> HMRC

Task Manager Default Payroll Frequency: Weekly Current Period: 28 血 HMRC Tasks Payroll Tasks Auto Enrolment Accounting Tasks * â PAYE: Submit FPS (0) Submit EPS (0) Submit EYU Download P6/P9 Tax Code Notifications **Download Student Loan Notifications** Download PG Student Loan Notifications E. Verify NI Numbers E. Apply P6/P9 Updates (0) Eà. Apply Student Loan Updates Apply PG Student Loan Updates Apply NI Numbers VAT: Connect To MTD Generate VAT100 Record

Note: Please make sure to have RTI enabled and the HMRC Gateway details saved in the Company Settings.

Note: As there have been few design changes on the portal, press (Ctrl + Shift + R) to update your cache to the latest version when you login to the portal to avoid any loading/freezing issues.

VAT Dashboard: Current Year

2 SUPPORT

We welcome any suggestions for improvements to the software. Please send an email to the below mentioned email address if you have any feedback or suggestions.

If you are experiencing any issues with the software please email the support team at support@accentra.co.uk before you call. This will generate a support ticket and allow our team to respond promptly. Please include your Payroll Company ID and contact details in the email.

Primo Umbrella Support Team

Accentra Technologies Limited

Warnford Court

29 Throgmorton Street

London

EC2N 2AT, U.K.

Phone: 0845 456 7181 www.accentra.co.uk













